## INTEGRATING THE EXPRESSIVE ARTS IN SELF-CARE SCRP CONFERENCE – MARCH 26, 2024

Dr. Paige Asawa, LMFT, ATR-BC, CEPA

Email: dr.paige.asawa@gmail.com

Phone: 310-784-7185



### **OVERVIEW**

- Integrating multifaceted expressive arts activities in self-care
- Exploring the Expressive Arts
- Integrating the Expressive Therapy Continuum
- Exploring neurographic art
- Integrating the algorithms in neurographic art



## MULTIFACETED SELF-CARE

- •Self-care can be defined as a multidimensional, multifaceted process of <u>purposeful</u> engagement in activities that promote healthy functioning and enhance well-being. All the planning in the world won't help if we aren't <u>taking action</u> to take care of ourselves.
- •Put another way, self-care is about caring for yourself to ensure your physical and emotional needs are being met to reduce stress and burnout. Using multiple methods is important to maximize self-care.

## MULTIFACETED SELF-CARE

Cognitive Self-Care

Emotional Self-Care

Physical Self-Care

Self-Care

Social Self-Care

Spiritual Self-Care Creative Self-Care

- •Which of these do you identify with?
- Which of these do you practice on a daily basis?
- How can you combine these and other areas to maximize your self-care?

# Experiential Exercise



## EXPLORING THE EXPRESSIVE ARTS

Expressive Arts combine multiple forms of the creative arts (drama, movement, visual arts, music, writing, etc) in interdisciplinary mental health professions to address behavioral and mental health challenges or stressors with individuals or groups through multimodal approaches or methods that integrates the creative arts using more than one art form.

## EXPRESSIVE THERAPY CONTINUUM (ETC)

Cognitive Symbolic Affective Perceptual Kinesthetic Sensory

Cognitive

Symbolic

Affective

Creativity

Kinesthetic

Perceptual

Sensory

## WHAT IS NEUROGRAPHIC ART?

Neurographic art is a cathartic integration of the external forces in the environment with the unconscious mind that unfolds through drawing.


## INTEGRATING NEUROGRAPHIC ART

Neurographic art is a meditative process based in mindfulness. It is an integrative pathway from the rational thinking mind to reach deep into the hidden layers of the unconscious creativity to develop new neural pathways.


## 

## STEPS IN NEUROGRAPHIC ART


- Warm up exercise –
- 1. Create a free form line.
- 2. Add grounding lines to the edge of the page.
- 3. Create neural connections rounding intersections.
- 4 Add more lines and neural connections
- 5. Color in the shapes.




•1. Create a free form 'neuro line' with a dark marker. If you want, you can reflect on a feeling, experience, challenge or problem.




2. Add more lines, "grounding" the image with lines that go to the edge of the page.




3. Here is when the neural connections begin. Anywhere the lines cross, round the intersections with a curved line and color it in. Let you mind go.



3. Close up of neural connections. Anywhere the lines cross, round the intersections with a curved line and color it in. Let you mind go.



3. Add more lines and neural connections, round the intersections with a curved line and color it in. Keep an open mind. How do you feel now?



5. If you like, you can use the other markers to color in the shapes.

## Question

**S**?

